

---

# THE DALCO DIFFERENCE

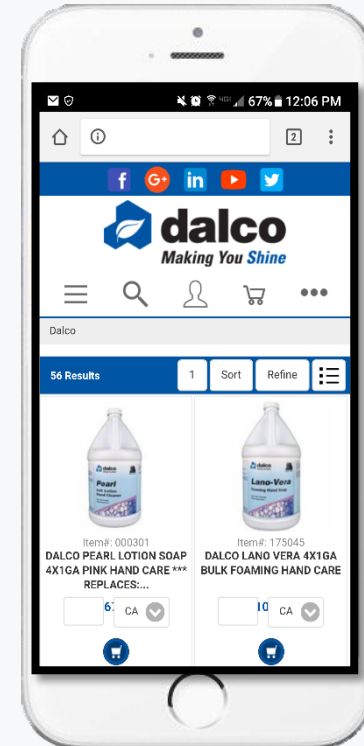
SOLUTIONS today, for a BRIGHTER tomorrow!

## Storefront Overview



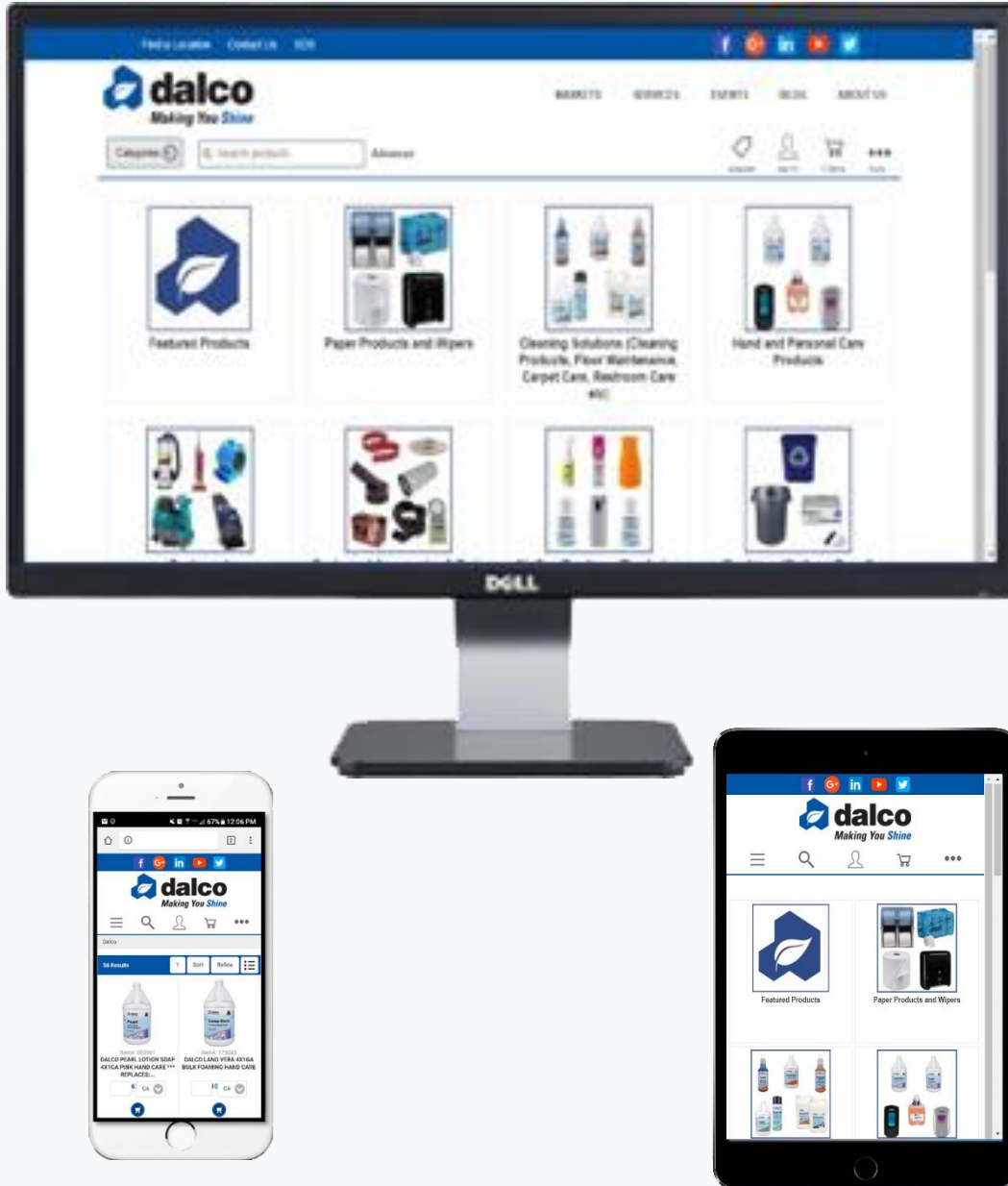
## Mobile responsive Storefront platform

- Responsive to the device you are using to access Storefront (PC, smartphone, tablet etc.)
- Web based “application” (requires a connection, either 3/4G or WIFI)
- Ability to download Dalco “App” shortcut to your device (Shortcut vs Native App)
- Storefront will look and feel more like [www.dalcoonline.com](http://www.dalcoonline.com)
  - Dalcoonline recently redesigned as mobile responsive.
- **Same username and password you currently use on Storefront**
  - Same functions and user options, only easier to use!



**Order your favorite Dalco Products anytime,  
anyplace!**





# ONLINE ORDERING

Take full control of your ordering process with Dalco's Online Storefront

## DALCO'S ONLINE STOREFRONT

As a service-first company, we strive to make our ordering process as easy as possible. With our online storefront you can browse our catalog and order the products you need confidently and with ease.

- Confidently place orders anytime, anywhere
- Mobile Responsive design, order your favorite Dalco items on any device
- Create customized shopping lists for quick ordering
- Search Dalco's item database and discover new products
- View order statuses, AR information & open invoices
- Set up approval procedures, budgets and limits when needed

Scan here to  
access  
Storefront!



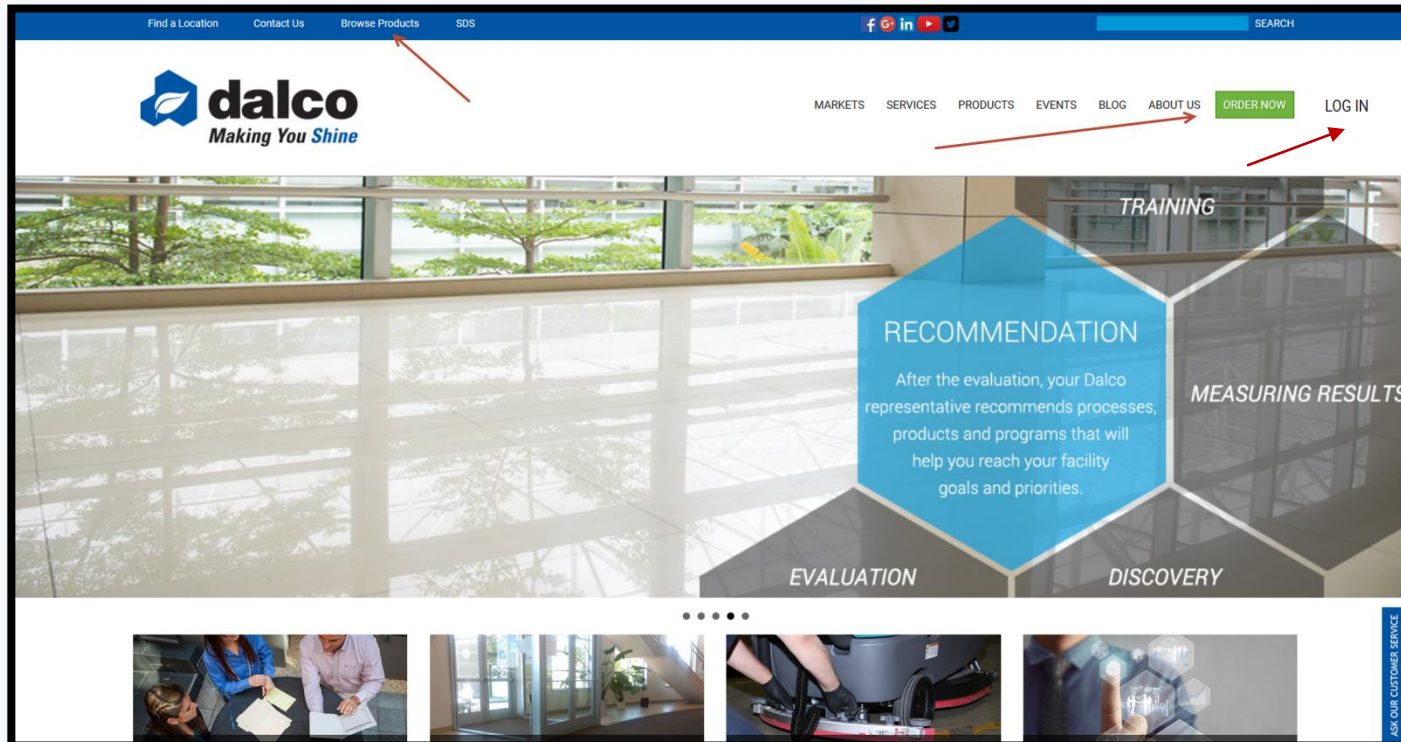
# ACCESSING STOREFRONT

From the Dalco Homepage: <http://www.dalcoonline.com/>

1. Clicking on the green “Order Now” Button to the right
2. Clicking on the Browse Products link at the top
3. Click “Log In” next to Order Now button to access Storefront

- **Storefront Direct Link:** <https://storefront.dalcoonline.com/mStorefront/>

Scan here to  
access  
Storefront!



**SIGN IN**

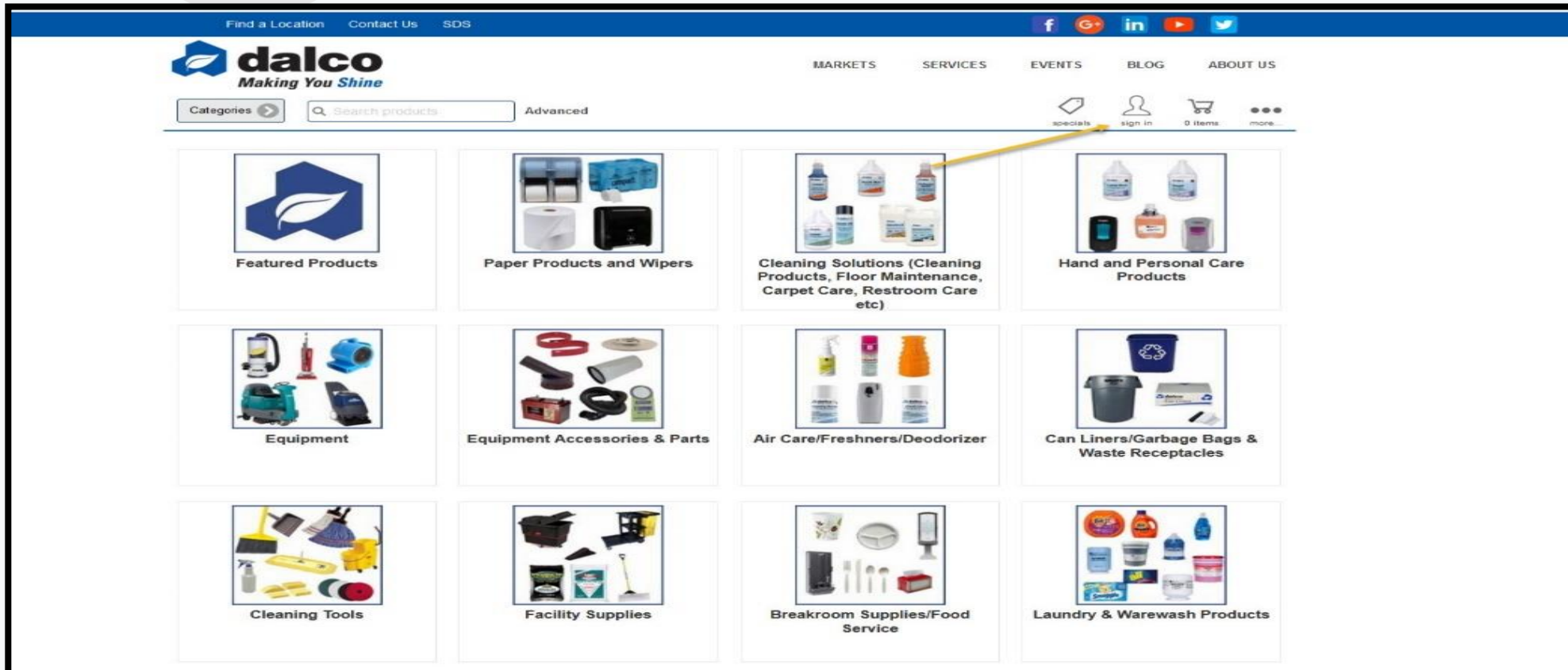
To access Sign In Screen in Storefront:

Scan here to  
access  
Storefront!



Click  icon

- Desktop display: Top right corner
- Mobile display: Center of screen



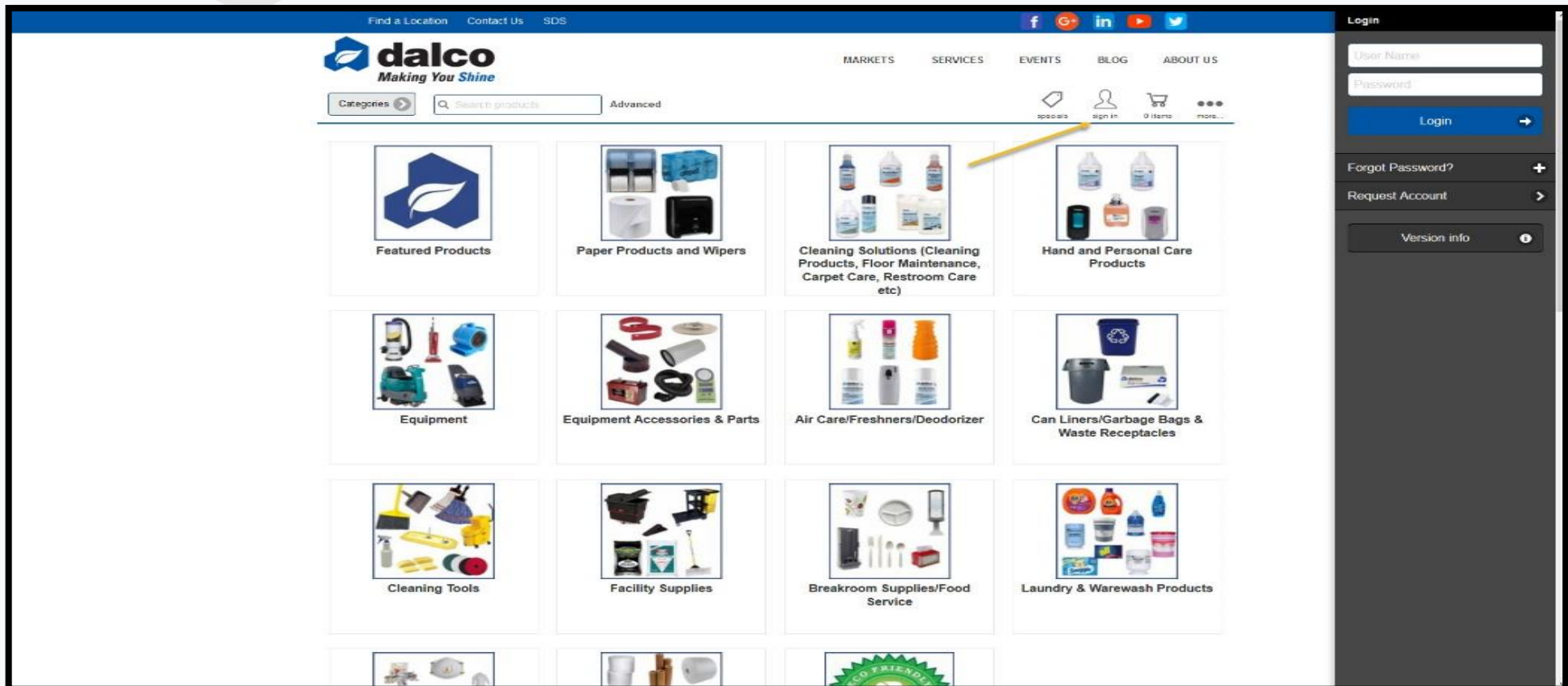
**SIGN IN**

Scan here to  
access  
Storefront!



## Log in Options:

1. Sign In – Customers with Online Access  
Log in using username & password
2. Request Wholesale Account – To Obtain Online Access  
If you would like an online account & have Dalco Account #





## SELECT SHIPPING LOCATION:

After signing into Storefront, if you have more than one shipping address on your account, you will have to select which shipping address you are placing that order for. Click on the shipping address this order is for.

Find a Location Contact Us SDS

**dalco**  
Making You Shine

Categories Search products Advanced

MARKETS SERVICES EVENTS BLOG ABOUT US

speciale my account 0 items more...

### Shipping Addresses

Search Criteria

City:

State:

Country:

Postal Code:

Search

Showing 1 - 9 of 9 Results

Select a Shipping Address

Number	Name	Street Address	Contact
001	DALCO - DULUTH	DO NOT USE THIS ACCOUNT DULUTH MN 55811-1524 USA	
002	Dalco - New Brighton	200 9th Ave. NW NEW BRIGHTON MN 55112 USA	
003	Dalco - Rochester	42 Woodlake Drive SE ROCHESTER MN 55904-5506 USA	
004	DALCO - LACROSSE	3132 BERLIN DR LA CROSSE WI 54601 USA	
005	MERCY	4050 COON RAPIDS BLVD COON RAPIDS MN 55448 USA	
006	DALCO Hibbing	1703 First Avenue	

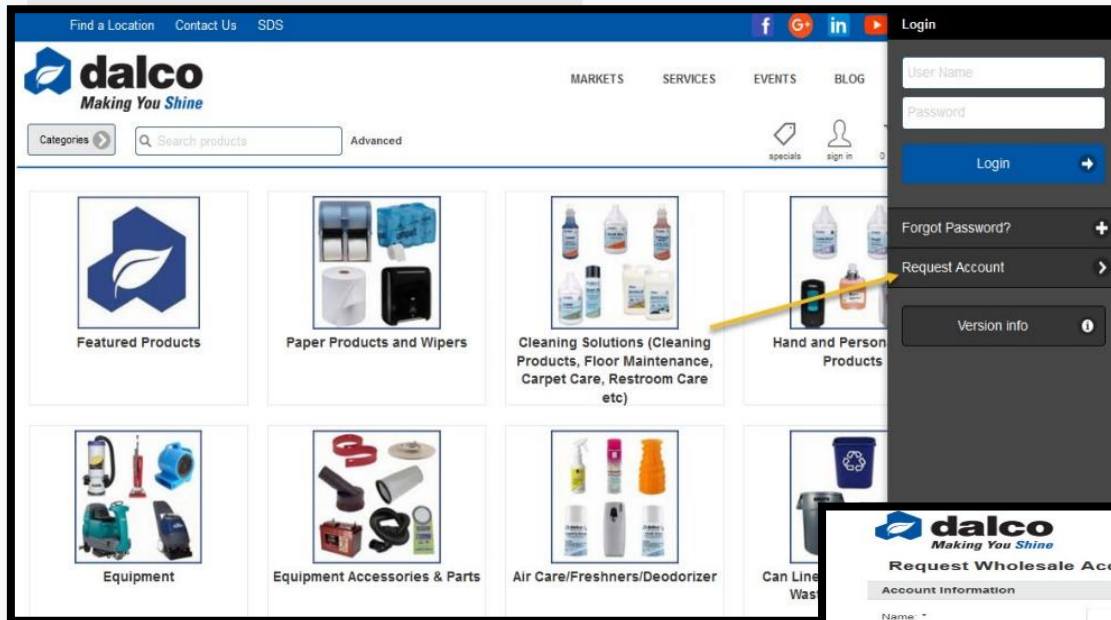
You can change shipping address if you click on wrong location OR if you need to place a order for another location:

1. Click under "My Account>Shipping Addresses"
2. Click "change ship to location" above shipping address at checkout



# REQUEST STOREFRONT ACCT

Click on “Request” & fill out form (for users that have Dalco acct # but no Storefront username)



This image shows the 'Request Wholesale Account' form. The form is titled 'Request Wholesale Account' and includes a section for 'Account Information'. The form fields are as follows:

- Name: \*
- Position:
- E-mail Address: \*
- Company Name:
- Phone:
- Street Address: \*
- City: \*
- State: \*
- Postal Code: \*
- Country: \* (Dropdown menu with 'Select One' and a dropdown arrow)
- Password Reminder Question: \*
- Password Reminder Answer: \*
- Comment:

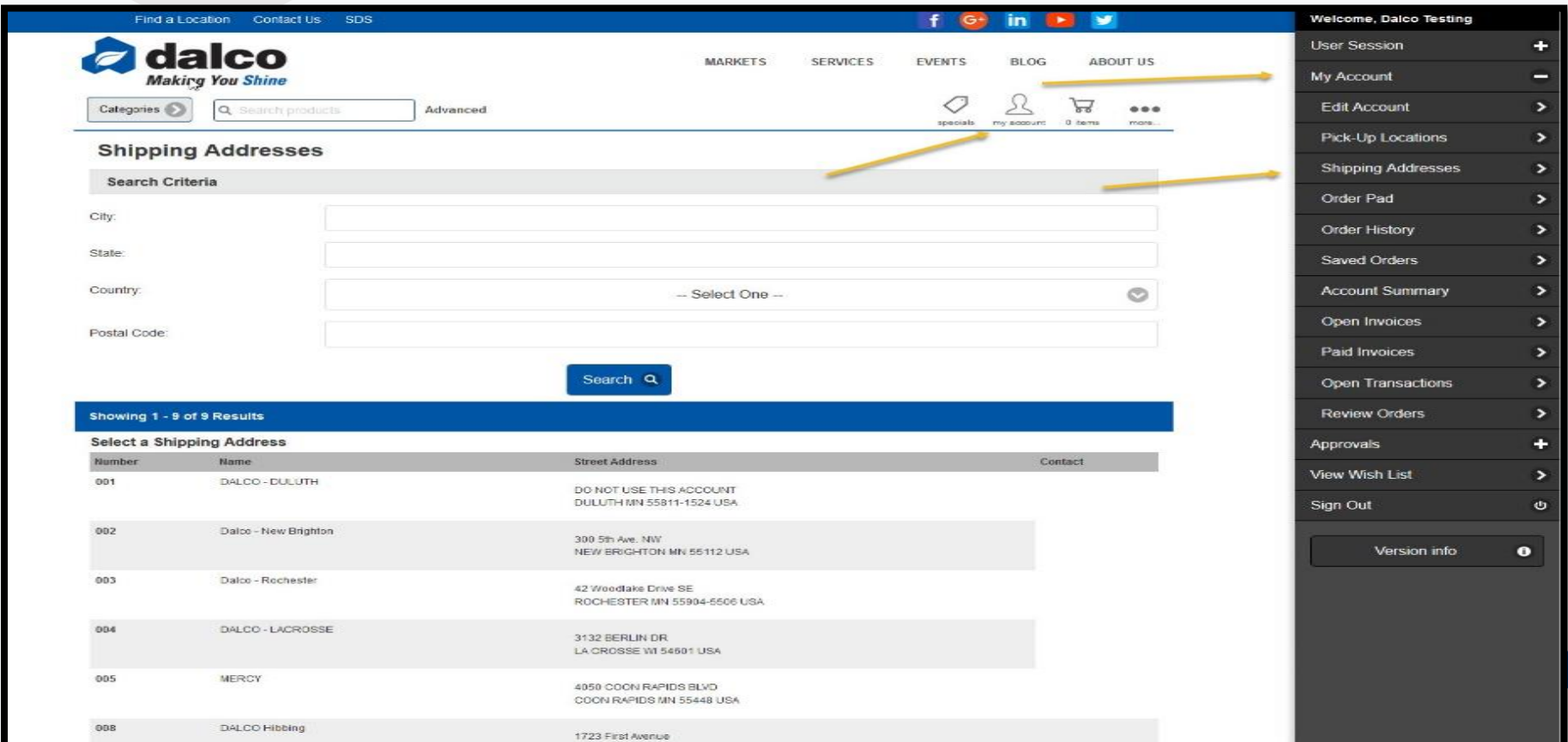
A blue 'Request' button with a right-pointing arrow is located at the bottom right of the form.



# HOMEPAGE

- Linked to Your Existing Dalco Account
  - View Customer Contracted Pricing
- Access to Order History, Invoice History, Open Transactions
  - Saved Data – Shopping Lists

After signing into Storefront,  icon is now “My Account”:



The screenshot displays the Dalco storefront homepage. The top navigation bar includes links for 'Find a Location', 'Contact Us', and 'SDS'. The Dalco logo is prominently displayed, along with social media icons for Facebook, Google+, LinkedIn, YouTube, and Twitter. A search bar is available with the placeholder text 'Search products'. The main content area is titled 'Shipping Addresses' and features a 'Search Criteria' section with input fields for City, State, Country (a dropdown menu), and Postal Code. A 'Search' button is located below these fields. The results section, titled 'Showing 1 - 9 of 9 Results', displays a table of shipping addresses.

Number	Name	Street Address	Contact
001	DALCO - DULUTH	DO NOT USE THIS ACCOUNT DULUTH MN 55811-1524 USA	
002	Dalco - New Brighton	300 5th Ave. NW NEW BRIGHTON MN 55112 USA	
003	Dalco - Rochester	42 Woodlake Drive SE ROCHESTER MN 55904-6506 USA	
004	DALCO - LACROSSE	3132 BERLIN DR. LA CROSSE WI 54601 USA	
005	MERCY	4050 COON RAPIDS BLVD COON RAPIDS MN 55448 USA	
008	DALCO Hibbing	1723 First Avenue	

The right sidebar contains a 'Welcome, Dalco Testing' message and a list of account-related links: User Session, My Account, Edit Account, Pick-Up Locations, Shipping Addresses, Order Pad, Order History, Saved Orders, Account Summary, Open Invoices, Paid Invoices, Open Transactions, Review Orders, Approvals, View Wish List, and Sign Out. A 'Version info' button is located at the bottom of the sidebar.

# CREATE/EDIT SHOPPING LISTS

Create Shopping Lists (Must be signed into Storefront):

- In Item Detail Page, Click “Add to Existing/New Shopping List”:

- To create new list, click “Create Shopping List”.
- To add that item to a current list, click that shopping lists name.

**dalco**  
Making You Shine

MARKETS SERVICES EVENTS BLOG ABOUT US

Categories Search products Advanced

Browse All Categories

- Dalco
- Featured Products
- Paper Products and Wipers
- Cleaning Solutions (Cleaning Products, Floor Maintenance, Carpet Care, Restroom Care etc)
- Hand and Personal Care Products
- Equipment
- Equipment Accessories & Parts
- Air Care/Fresheners/Deodorizer
- Can Liners/Garbage Bags & Waste Receptacles
- Cleaning Tools
- Facility Supplies
- Breakroom Supplies/Food Service
- Laundry & Warewash Products

**DAL PEARL LOTION SOAP 4X1GA**  
000301  
**DALCO PEARL LOTION SOAP 4X1GA PINK HAND CARE \*\*\* REPLACES:, 002963**  
Manufacturer: Dalco  
Manufacturer Item: 952943PL  
**\$67.67 CA**  
Extended Price: **\$67.67**

1 2 CA Add to Cart Recalculate

1 2

-- Add to Existing/New Shopping List --  
 -- Add to Existing/New Shopping List --  
 Create Shopping List  
 stest  
 test test  
 la crosse  
 paper  
 TEST  
 TEST

Dalco Pearl Soft Lotion Hand Cleaner - Gal.

To delete select items from your **Shopping List**:

- Click the Remove Box next to the item you want to delete
- Once all items you want deleted are checked
  - Click “Remove Item(s)” Button

To delete all items from your **Shopping List**:

- Click “Delete List”
- Click “Yes” if you do want to delete the shopping list:
  - (BE CAREFUL, NO WAY TO RECALL LIST ONCE DELETED)
- Click “No” if you DO NOT want to delete the shopping list

test test

Showing 1 - 1 of 1 Results

**DALCO ICE KLEAN 4X1GA GENERAL PURPOSE CLEANER**  
Item#: 018020  
**\$71.44 / CA**  
Qty: CA Add to Cart

Add to Cart Remove Item(s) Delete List

test test

Showing 1 - 1 of 1 Results

**DALCO ICE KLEAN 4X1GA GENERAL PURPOSE CLEANER**  
Item#: 018020  
**\$71.44 / CA**  
Qty: CA Add to Cart

Add to Cart Delete Shopping List? Delete List

Yes No

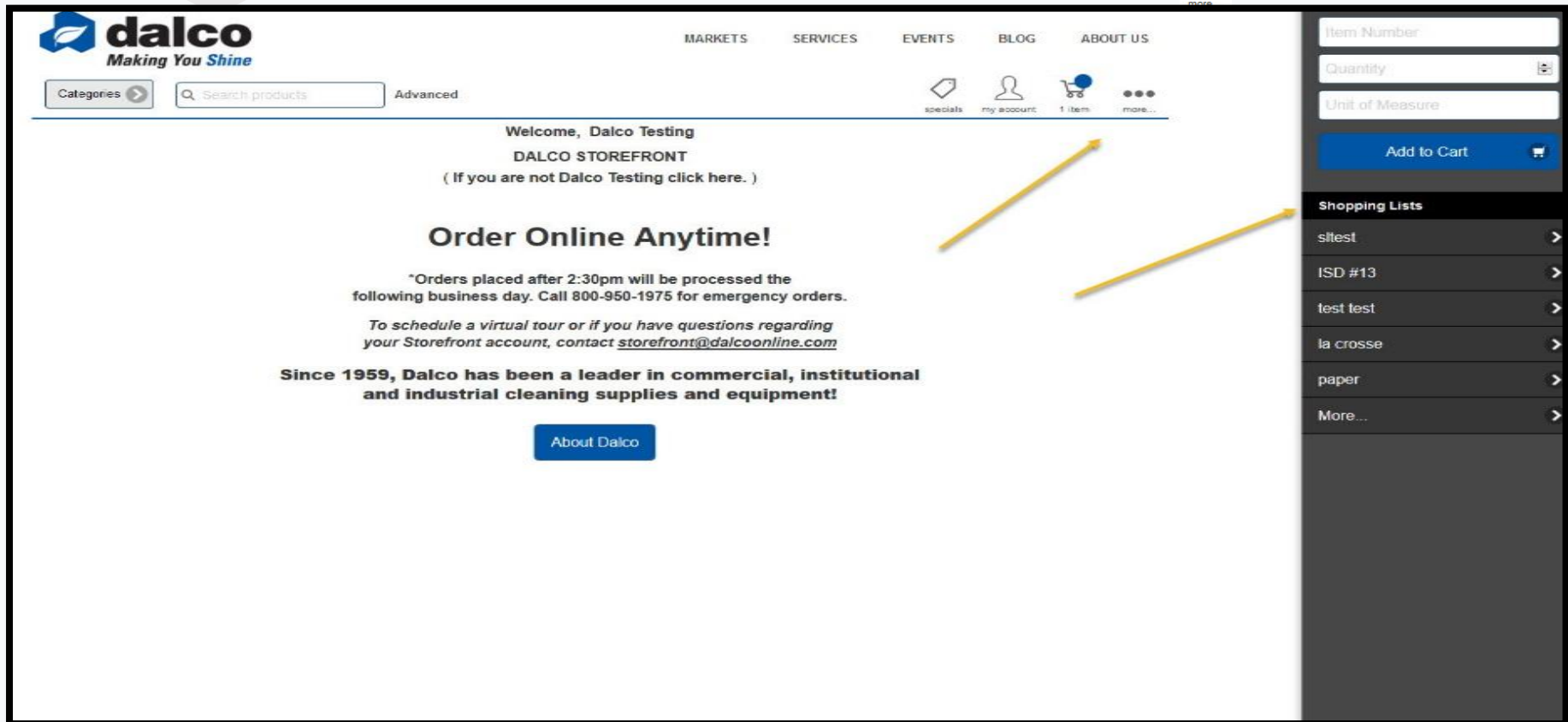
## ACCESS SHOPPING LIST:

Shopping lists may be assigned to your account or created by the user.

**\*\*Typically, if a shopping list is created by Dalco, it will contain the customers most frequently purchased items for quick ordering. If you would like this added to your username, let your Dalco sales rep know.**

- To access shopping lists on Storefront:

After logging into Storefront,  icon will pop up Shopping Lists



The screenshot displays the Dalco Storefront website. The header includes the Dalco logo with the tagline "Making You Shine", navigation links for MARKETS, SERVICES, EVENTS, BLOG, and ABOUT US, a search bar, and a user account menu. The user account menu is open, showing options for specials, my account, 1 item, and a three-dot icon. A yellow arrow points from the text above to this three-dot icon. Below the header, the main content area welcomes "Dalco Testing" to the DALCO STOREFRONT and provides information about online ordering. A second yellow arrow points from the text above to the "Shopping Lists" dropdown menu on the right side of the page. This menu lists several shopping lists: silest, ISD #13, test test, la crosse, paper, and More... Each list item has a right-pointing arrow next to it.

**dalco**  
Making You Shine

MARKETS SERVICES EVENTS BLOG ABOUT US

Categories Search products Advanced

specials my account 1 item more...

Welcome, Dalco Testing  
DALCO STOREFRONT  
( If you are not Dalco Testing click here. )

**Order Online Anytime!**

\*Orders placed after 2:30pm will be processed the following business day. Call 800-950-1975 for emergency orders.  
To schedule a virtual tour or if you have questions regarding your Storefront account, contact [storefront@dalcoonline.com](mailto:storefront@dalcoonline.com)

Since 1959, Dalco has been a leader in commercial, institutional and industrial cleaning supplies and equipment!

About Dalco

Item Number  
Quantity  
Unit of Measure  
Add to Cart

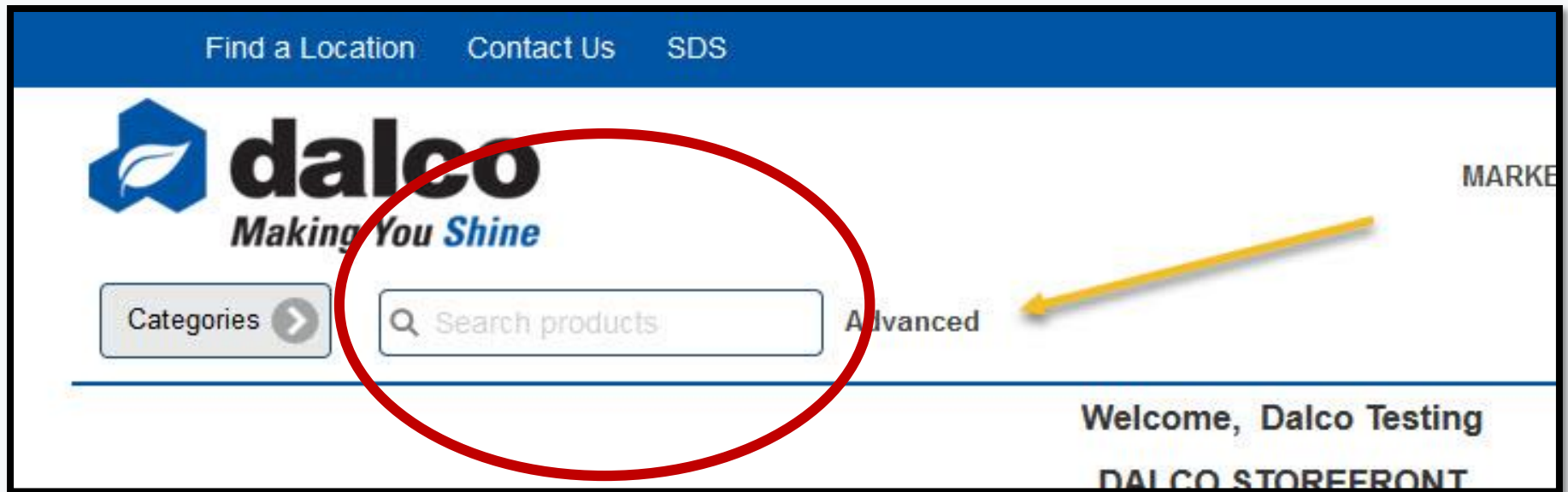
**Shopping Lists**

- silest
- ISD #13
- test test
- la crosse
- paper
- More...

## SEARCH OPTIONS

Search By:

- Keyword (best option)
  - Item Number
- Manufacturers Item Number



# CART

To delete item(s) from your **Shopping Cart**:

- Click “Cart” at top right hand of webpage to access Shopping Cart
- Click the Remove Box next to the item you want to delete
- Once all items you want deleted are checked
  - Click “Remove Item(s)” Button

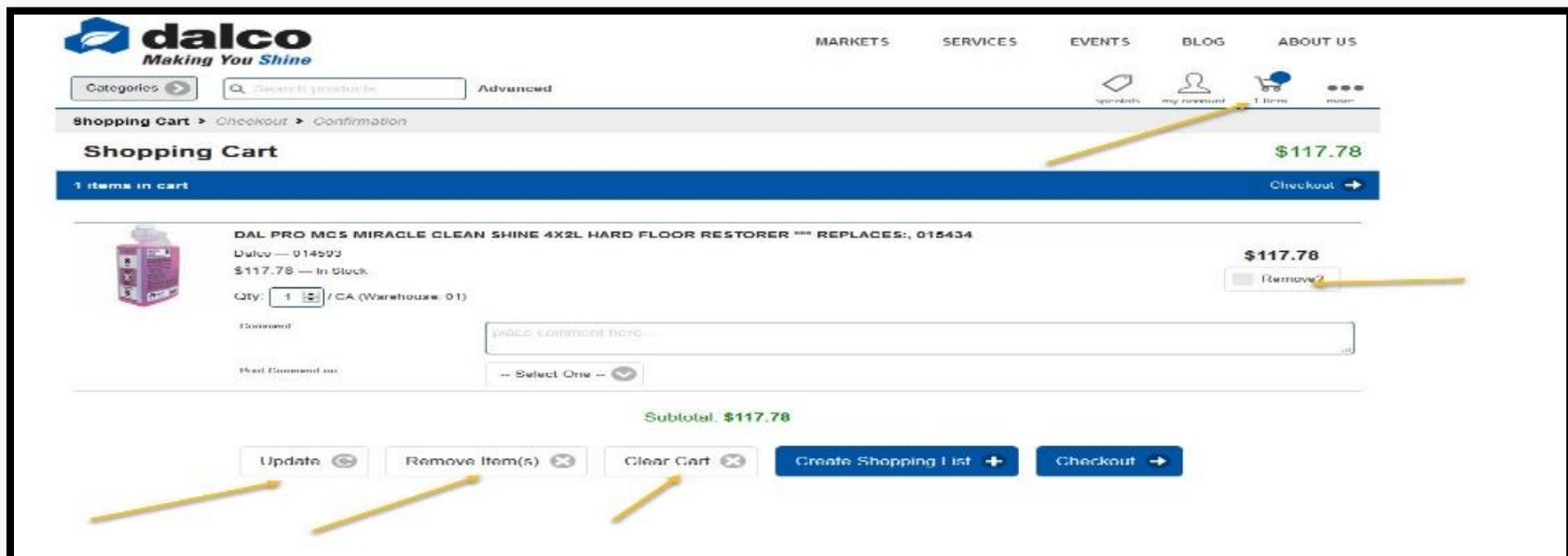
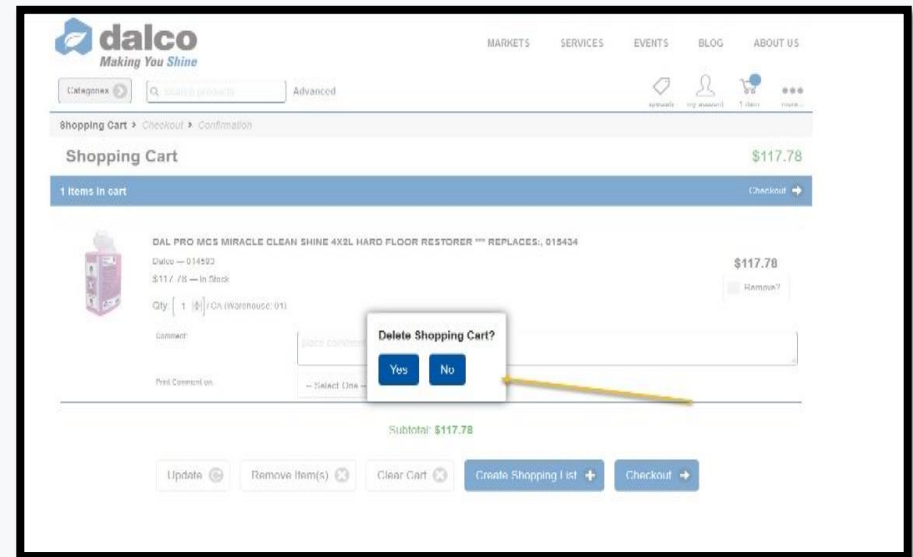
To delete all items from your **Shopping Cart**:

- Click “Clear Cart”
- Click “Yes” if you do want to clear the entire cart:
  - (BE CAREFUL, NO WAY TO RECALL CART ONCE CLEARED)
- Click “No” if you DO NOT want to clear the shopping cart

To Update Quantities of items in cart:


- Update the quantity box next to the item you want to update
- When new quantity is selected, click “Update” Button

**\*\*MAKE SURE YOU CHECKOUT TO\*\*  
PROCESS YOUR ORDER!!**



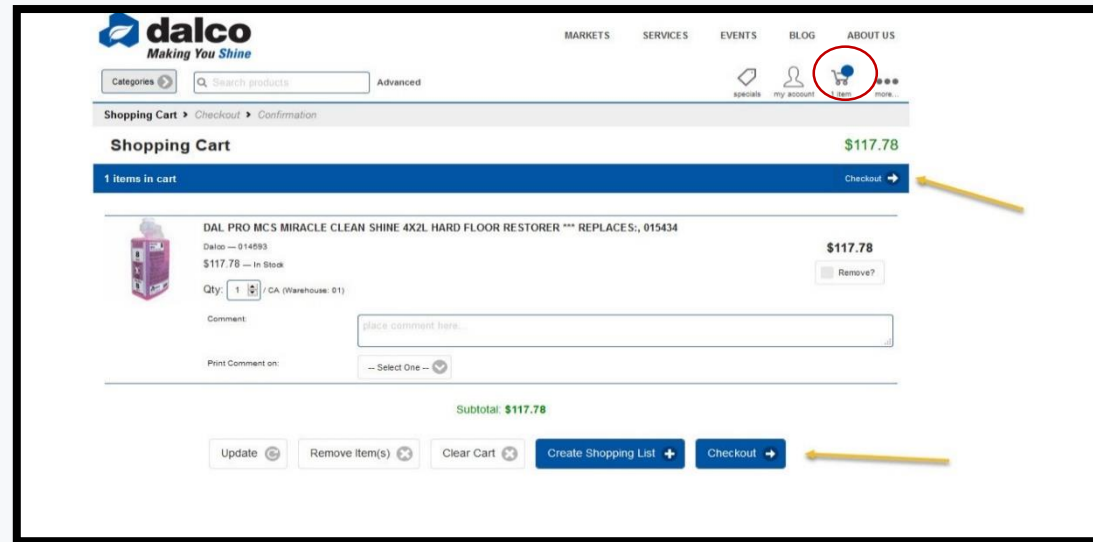
# CHECKOUT

To view cart :

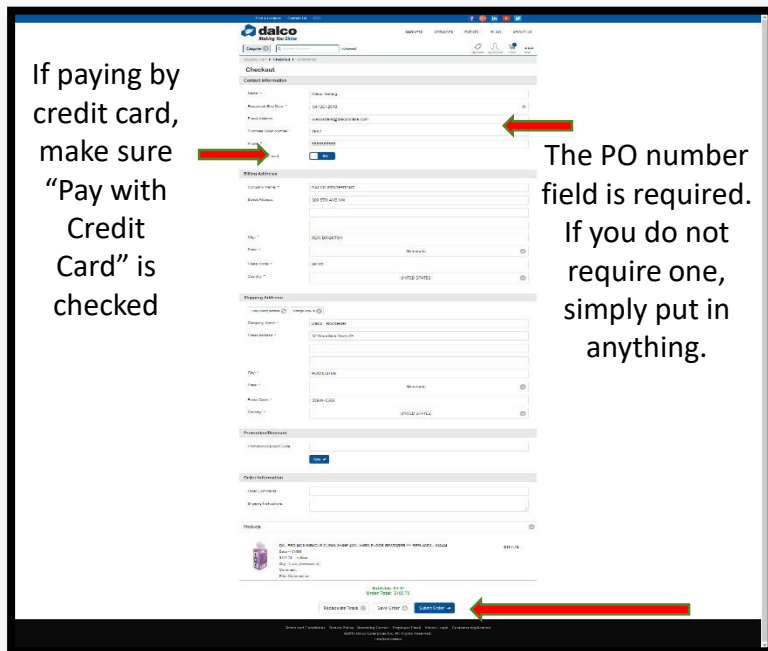
- Click  at top right hand of webpage and click "Cart Details"
  - TIP: You may ship the cart and go right to checkout by clicking "checkout" here

To Place Order from Shopping Cart:

- Click "Checkout" at top right hand of cart OR
- Click "Checkout" in bottom of cart



To submit order : Click Submit Order at bottom of checkout





# DALCO STOREFRONT SHORTCUT ON YOUR DEVICE!

The first time you access Dalco Storefront from a mobile device, this pop up will appear on your screen:

To add Dalco Storefront to your devices home screen, follow these instructions for your device:

## **Android Browsers:**

- Click the Options Menu (top right corner of browser)
- Click “Add to Home screen”
- Name the link shortcut
- Click Add

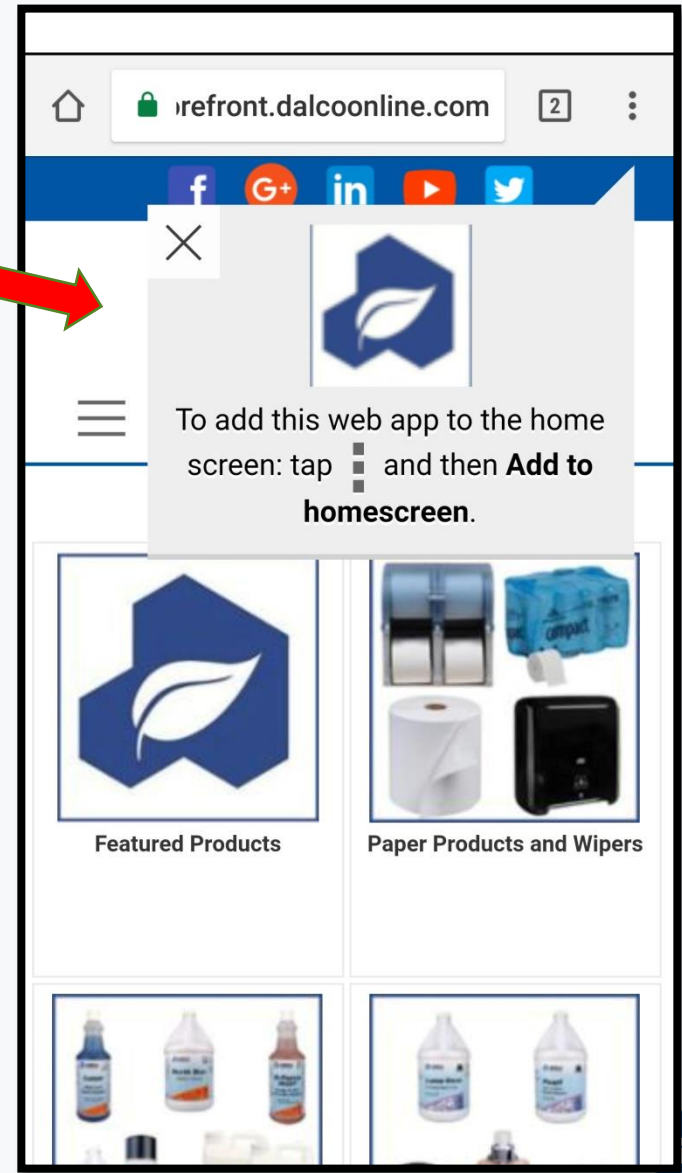
**You should now see Dalco’s logo on your home screen**

## **iPhone Browsers:**

- Tap the bookmark icon. When you're on the page you want to create a shortcut to, just tap on the bookmark icon.
- Tap on 'Add to home screen' When the bookmark options appear, tap on 'Add to home screen'.
- Name the link shortcut
- Click Add

**You should now see Dalco’s logo on your home screen**

**\*\*For any other mobile device, please refer to your devices browser for shortcut options. Not all browser may offer this feature.**



## DALCO STOREFRONT TIPS



- As best practice, sign into your Dalco Storefront username before shopping on Dalco Storefront. This will ensure all account pricing as well as any custom settings are pull into Storefront.
- **NOTE: If you have a custom online catalog & you add items to your cart that are no in that custom catalog before signing into Storefront, those items will drop out of your cart once you do sign in.**
- All orders placed online after 2:30pm CST will be entered the following business day. For any emergency order(s) place after this time online, please contact Dalco Customer Service.
- After signing into your username, any items added to your shopping cart that are not deleted or submitted before signing off Storefront will stay in your cart for that ship to location until the cart is cleared or submitted.
- If you cannot find an item online, please contact Dalco Customer Service. It is possible that the item is not currently online.
- Storefront will automatically sign you out of your username after a period of inactivity.
- The mStorefront home screen shortcut does require a connection to access the site. Make sure you do have a 3/4G or WiFi connection on your device to access Dalco Storefront.



---

# THANK YOU!

## Contact us:

-  300 5<sup>th</sup> Avenue NW, New Brighton, MN 55112
-  (651) 251-6636
-  storefront@dalcoonline.com

## Follow us on:

-  [facebook.com/dalcoenterprises](https://facebook.com/dalcoenterprises)
-  [linkedin.com/company/dalco\\_2](https://linkedin.com/company/dalco_2)
-  [plus.google.com/+DalcoEnterprisesIncNewBrighton](https://plus.google.com/+DalcoEnterprisesIncNewBrighton)

Scan here to  
access  
Storefront!

